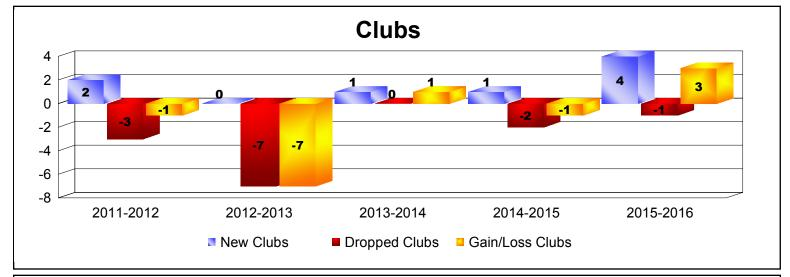
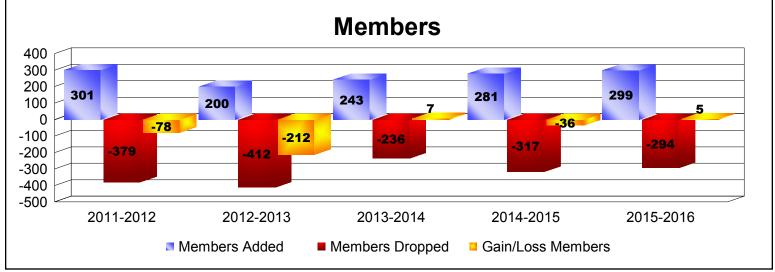
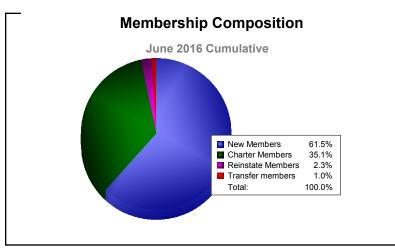
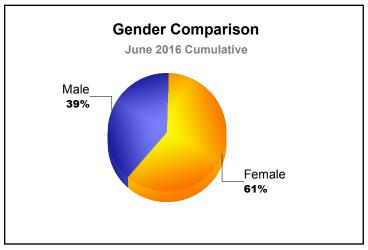
District 20 K1 As of June 2016 Cumulative

Year	New Clubs	Dropped Clubs	Gain/ Loss Clubs	New Members	Charter Members	Reinstate Members	Transfer Members	Total Member Added	Total Members Dropped	Gain/ Loss Members
2011-2012	2	-3	-1	236	50	14	1	301	-379	-78
2012-2013	0	-7	-7	160	8	23	9	200	-412	-212
2013-2014	1	0	1	200	31	9	3	243	-236	7
2014-2015	1	-2	-1	225	43	7	6	281	-317	-36
2015-2016	4	-1	3	184	105	7	3	299	-294	5
Average	2	-3	-1	201	47	12	4	265	-328	-63









MBR0065 Page 1 of 1 9/15/2016 10:41:30AM